


# LIBRARY CATALOGUE GUIDE LIBRARY CATALOGUE GUIDE

For RIT Library Users





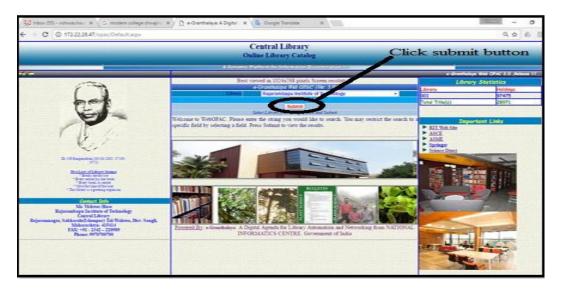
# RIT CENTRAL LIBRARY RAJARAMBAPU INSTITUTE OF TECHNOLOGY, RAJARAMNAGAR

#### **Step 1:** OPAC URL

The Open Public Access Catalog (OPAC) provides information on what is in-stock in the Library, location of textbooks on the shelves and availability.

http://172.22.28.136/opac

### http://117.202.29.23/opac/ (Web OPAC)



#### Step 2: Login

**User:** 17123456 (Member No)

Password: ritlibrary



### Step 3:

The OPAC enables you to find a book of which either the: Author is known Title or Subject

## Searching for information resources in the library

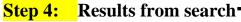
Many search options are provided to cater for the range of user search skills i.e.

✓ Basic Search ✓ Advanced Search.

- ✓ Title wise
- ✓ Subject Wise
- ✓ Author- Wise
- > Search:

The Search screen allows you to search the OPAC database by entering text into a single text box and clicking GO. In Basic search Text in Title, Author, publisher keywords etc.

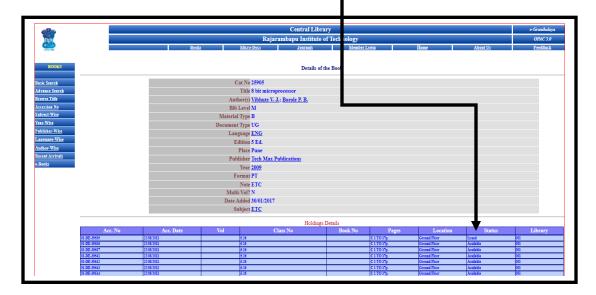




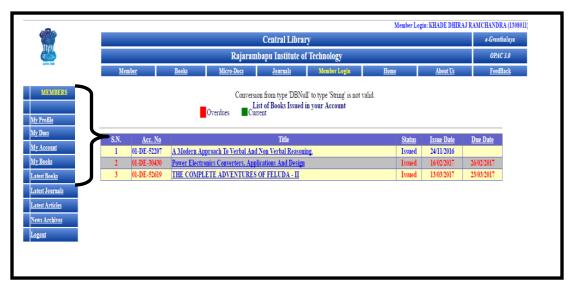
Once the results are displayed, click on (preferred) title to verify bibliographic Data and availability.



**Step 5:** Details of books, Copies and Status:



**Step 6:** You can check your history, Dues, Due date, Status, New Arrivals Books, journal, alert etc.



I hope this user manual will have sufficient information to requisition new book from library. If you still need more information about this feel free to contact:

Mr. Vishwas Hase | Librarian | Email- vishwas.hase@ritindia.edu |