RIT CENTRAL LIBRARY

21/01/2021



TURNITIN USER MANUAL

For Turnitin Software Users



RIT CENTRAL LIBRARY RAJARAMBAPU INSTITUTE OF TECHNOLOGY, RAJARAMNAGAR

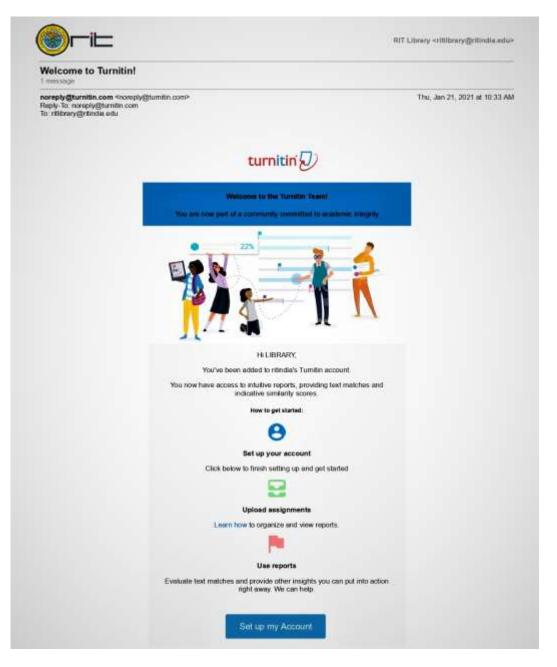
TURNITIN | USER GUIDE | RIT CENTRAL LIBRARY

This user manual/guide will help you to "How to setup Turnitin account and check similarity/plagiarism from Turnitin software"?

Step 1: Register to the central library for Turnitin Access

Step 2: After registration check email from Turnitin noreply@turnitin.com for setup your

Turnitin account.

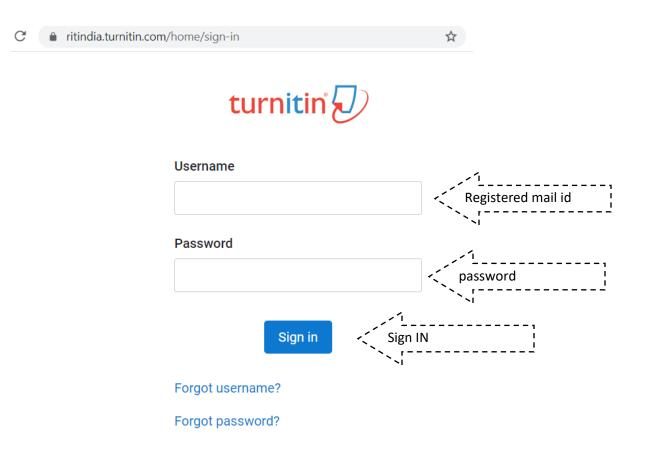


Step 3: Turnitin Software web link:

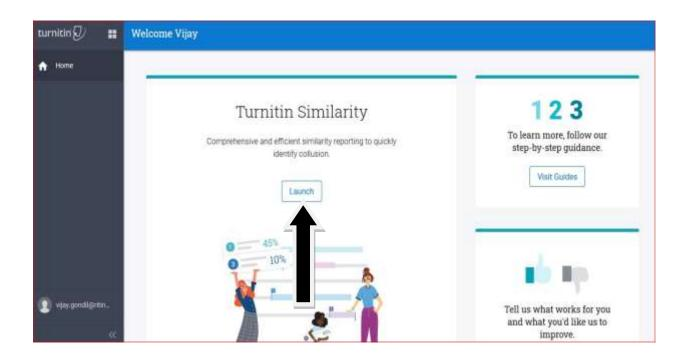
https://ritindia.turnitin.com/

Login to Turnitin software

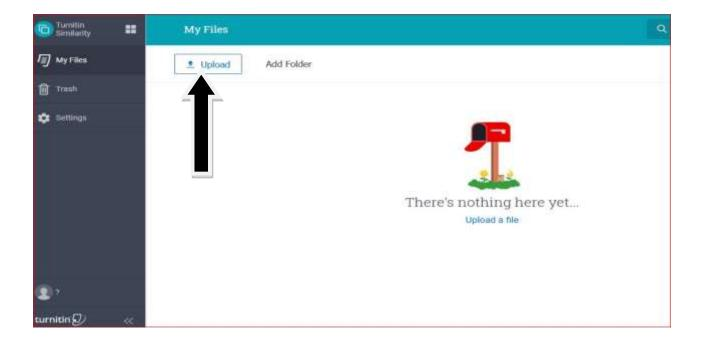
Enter your email and password in given fields



Step 4: After login Click on Launch button.



Step 4: Click Upload tab and upload file



Step 4: Select files from source or Drag file

Please note that File Requirements

- 1. Total upload size must not exceed 200 MB
- 2. Each file must be less than 100 MB
- 3. Files must have at least 20 words of text
- 4. The maximum paper length is 800 pages
- 5. Zip files must not exceed 200MB or contain more than 100 files
- 6. Supported file types included: Microsoft Word, Excel, PowerPoint, PostScript, PDF, HTML, RTF, OpenOffice(ODT), WordPerfect, and plain text

C Tursitin Similarity	My Files Upload Files Cancel Continu
🗐 My Files	
Trach	
C Simoga	t Drag and Drop or Sein → so or ふ
	 Copyright © 2021 Turnities All rights reserved. Provecy Terms. Help

Step 5: Select your default Similarity Report settings.

- > Exclude search repositories
- Exclude from Similarity Report

Turnitin Similarity	Settings
My Files	Exclude search repositories:
Trash	Internet Publications Exclude search repositories.
	Crossref Posted Content Submitted Works Exclude from Similarity Report:
	 Bibliography Quotes Small Matches
27	Reset Save
turnitin 🕗 🛛 🔍	Copyright @ 2021 Turnitin All rights reserved. Privacy Terms Help

Step 6: Upload file and fill required information and click on Confirm Button.

G Tunkin 🖬	My Files	Upload Files	Cancel	Confirm
厚 MyFiles				
🔒 Tash	A review paper on Agriculture.docx Title			
🏚 Settings	A review paper on Agriculture.docx			
	Author First Name Optional			
	Vijay			
	Author Last Name Optional			
	Kadami			
₽?			Cancel	Confirm
*	Copyright © 2021 Turnitin All rights reserved. Privacy Terma Help			

This process takes 05-10 mints (depend on file size) to show similarity/result of the document

Torntin Similarity 📰	My Files		٩			
My Tiles	± Upload	d Add Folder				
율 Trash	01	Title	Author	Similarity	Date Added	
🛊 Settings		A review paper on Agriculture	Vijay Kadam	Processing	Jan 20, 2021	
				Rows 25 -	Page 1 of 3	
Upload complete!	×					
A review paper on Ag	Open 2	221 Turnitin All rights reserved, Privacy Terma Help				

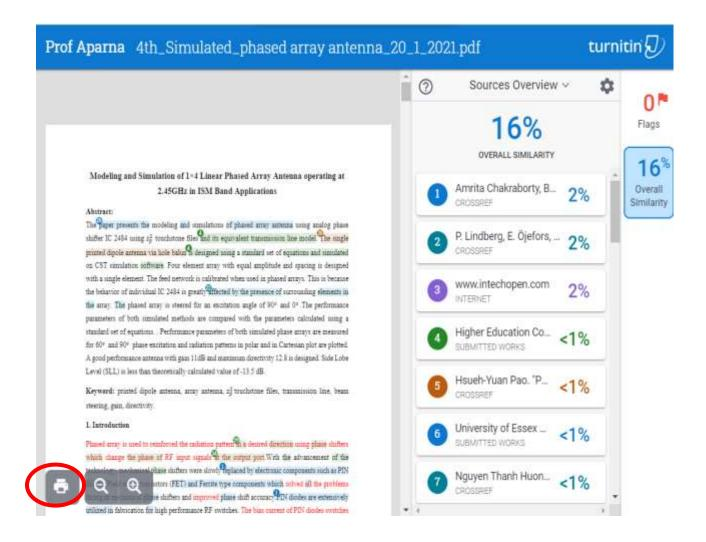
Step 7: Similarity report shows in %

For checking report Clink on % for view the report.

← → C 🔒 ritindia.turni	tin.com/originality/inbox		ŝ	☆ 🖣	🛛 🔻 0 🖈 🌘
Turnitin Similarity	My Files		٩		
My Files	t Upload	Add Folder			
🗑 Trash	Title		Author	Similarity	Date Added 🗸
Settings	0	4th_Simulated_phased array ant	Prof Aparna	14%	Jan 20, 2021
		3rd_Simulated_phased array ant	Prof Apama	28%	Jan 20, 2021
		3rd_Simulated_phased array ant	ъ.	37%	Jan 20, 2021
				Î	Δ.

Step 8: A new window will appear with report for your information.

Note: If you want to save the report. Please click on print button and save as a pdf.



I hope this user manual will have sufficient information to checking paper in Turnitin software. If you still need more information about this feel free to contact: Mr. Vishwas Hase | Librarian | Email- vishwas.hase@ritindia.edu | 9960979003